

# Triton® Bowe® shelf-back bathroom sink faucet K-521T21-4AEA

#### **Features**

- 5-1/2 (140 mm) centers.
- 1-3/8" (35 mm) spout reach.
- 1/4-turn full brass ceramic valve.
- 2.0 gpm (7.6 lpm) maximum flow rate at 60 psi (4.14 bar).
- Vandal-resistant aerator.
- 2-7/16" vandal-resistant metal lever handles.
- Includes pop-up drain with lift rod and tailpiece.

#### Material

 Solid-brass construction with thick chrome plating for rough commercial applications.

#### Installation

Includes yoke for shelf-back installation.

#### **Recommended Products/Accessories**

K-23726 Drain treatment K-23723 Faucet cleaner



ADA CSA B651 OBC

#### Codes/Standards

ASME A112.18.1/CSA B125.1 NSF/ANSI 61 NSF/ANSI 372 All applicable US Federal and State material regulations DOE - Energy Policy Act 1992 ADA ICC/ANSI A117.1 CSA B651 OBC

## **KOHLER® One-Year Limited Warranty**

See website for detailed warranty information.

#### Available Colors/Finishes

Color tiles intended for reference only.

Color Code Description

CP Polished Chrome

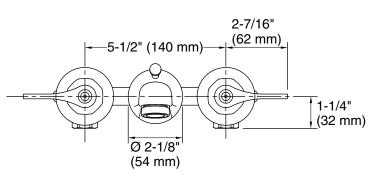


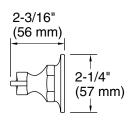
## **KOHLER**, Faucets

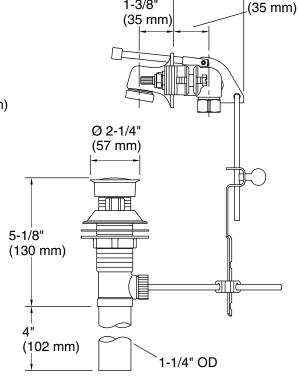
### **Triton® Bowe®** shelf-back bathroom sink faucet K-521T21-4AEA

2-3/4"

-(70 mm)-| <sub>1-3/8"</sub>







1-3/8"

#### **Technical Information**

All product dimensions are nominal.

#### Faucet:

Flow rate: 2 gal/min (7.6 l/min) 60 psi (4.1 bar) Pressure: Valve body: Cast brass

Drain included: Yes

Spout:

Spout reach: 1-3/8" (34 mm) 2-7/16" (62 mm) Handle clearance:

#### **Notes**

Install this product according to the installation instructions.

ADA compliant for handles only.

ADA, OBC, CSA B651 compliant when installed to the specific requirements of these regulations.

